



Online Payroll Services



PAYROLL MODULE



PAYROLL

Controlled Payroll process

Authorization

Employee compensation

Exempt and nonexempt

Payroll payment

Includes current and annual information

Payroll deductions and withholdings

 Medical Insurance Plan, ASUME, Insurance, 401K, etc.

Vacation and sick hours

History and records

W-2 y W-3 forms

Annual Process

Direct Deposit

•Transmit your payroll direct deposit electronic file

Direct Deposit pay stubs

Printed or online

Hand punch

•Imports information

Virtual Punch

•Biometric Hand Punch

Exports information

•In Excel, Word y PDF format

Employee information

Easy access

Multiple frequencies

•Simultaneously processed with the same payment date



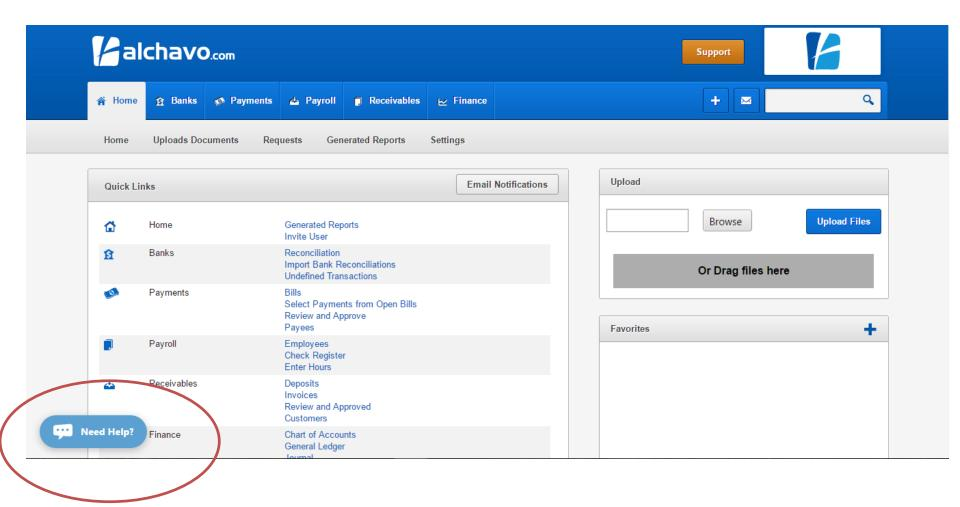
PAYROLL

Payments to the government agencies

- State Income Tax Employee withholding
- State Disability Insurance Employee withholding and employer's contribution
- State Unemployment Insurance Employer's contribution
- Federal Social Security (OASDI) Employee withholding and employer's contribution
- Federal Medicare Employee withholding and employer's contribution
- Federal Unemployment Insurance Employer's contribution
- Debt Driver's Insurance Employee withholding and employer's contribution
- 'Fondo' Annual Payment
- Others

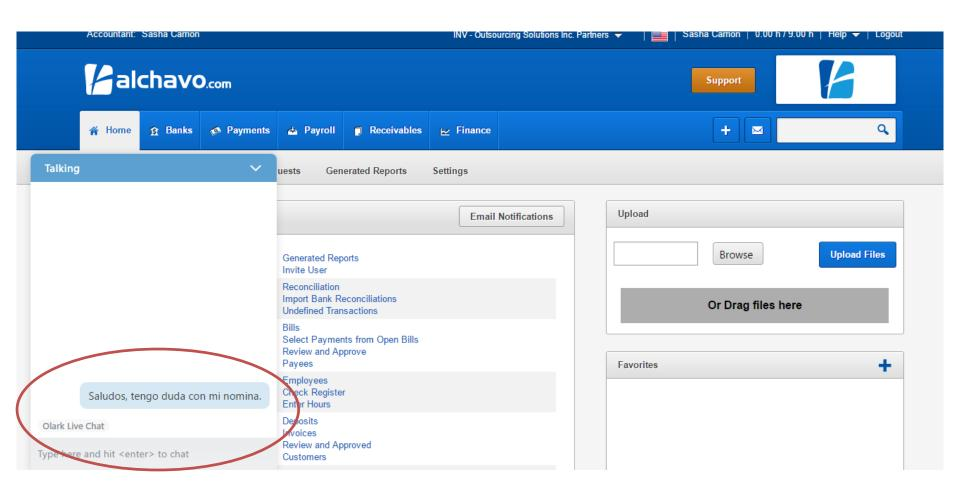


ALCHAVO.com MAIN PAGE



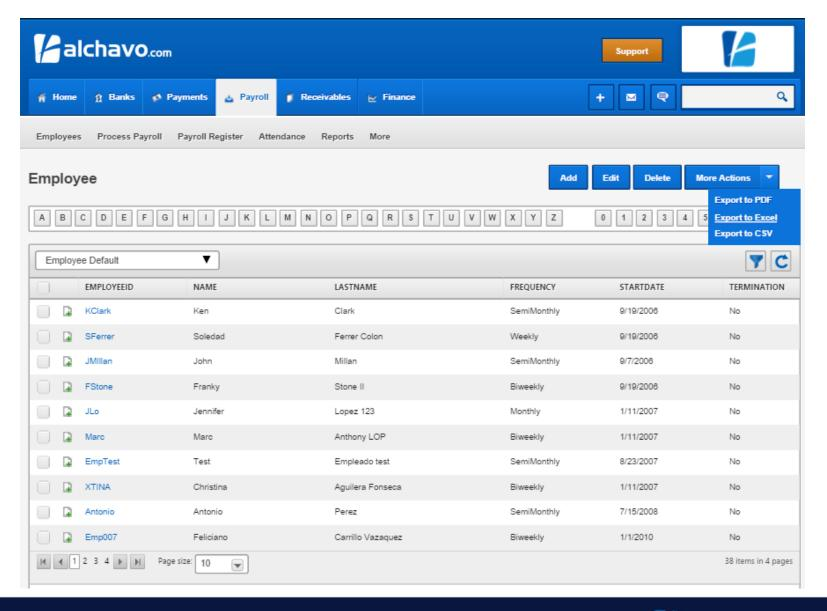


ALCHAVO.com MAIN PAGE



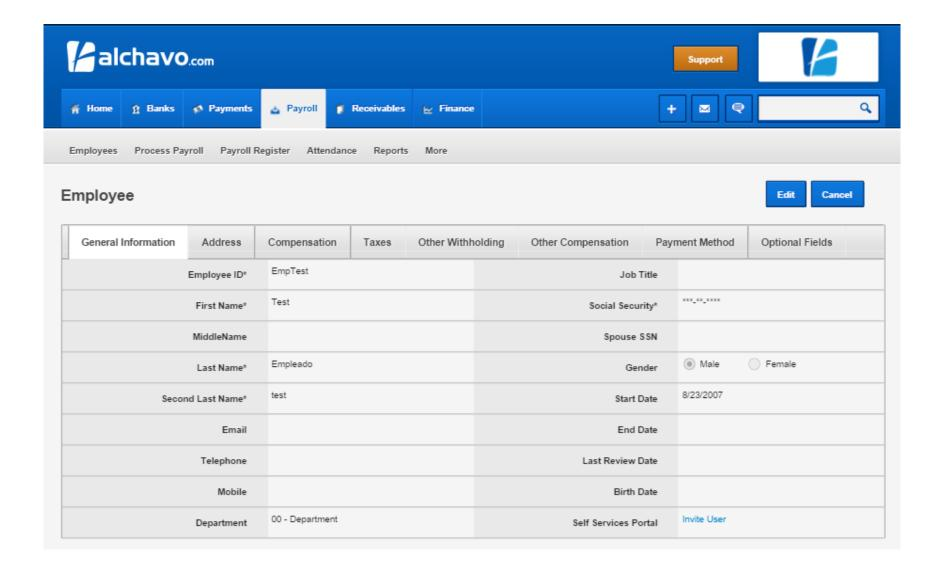


EMPLOYEE LIST



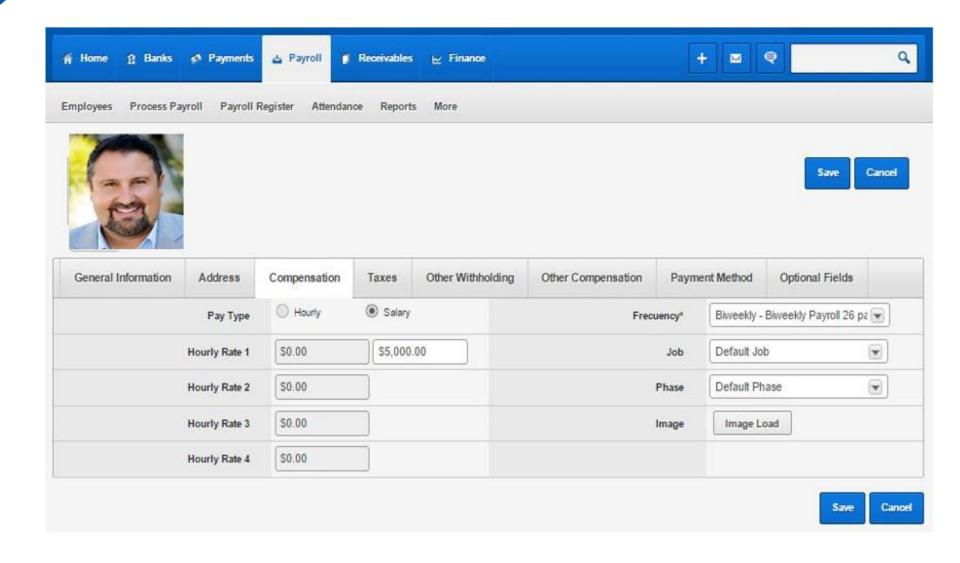


EMPLOYEE PROFILE



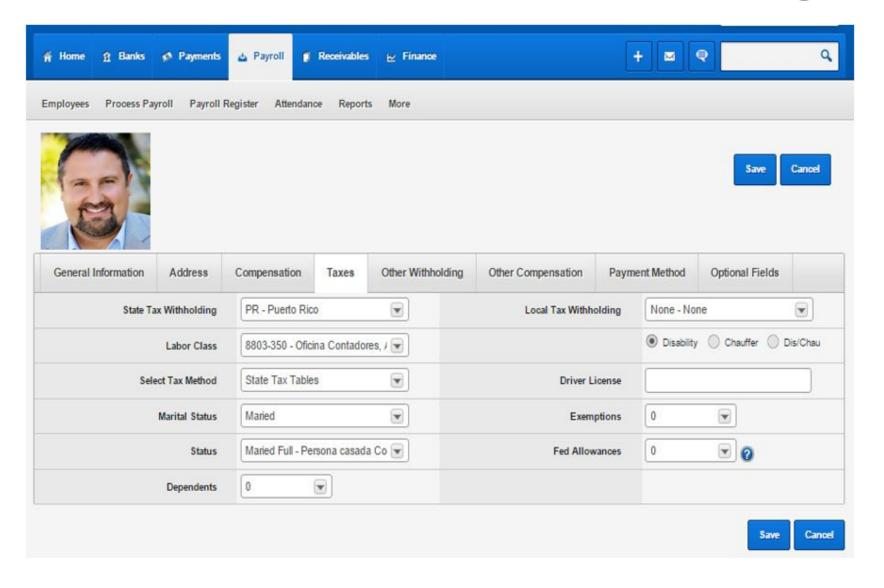


EMPLOYEE PROFILE - Compensation



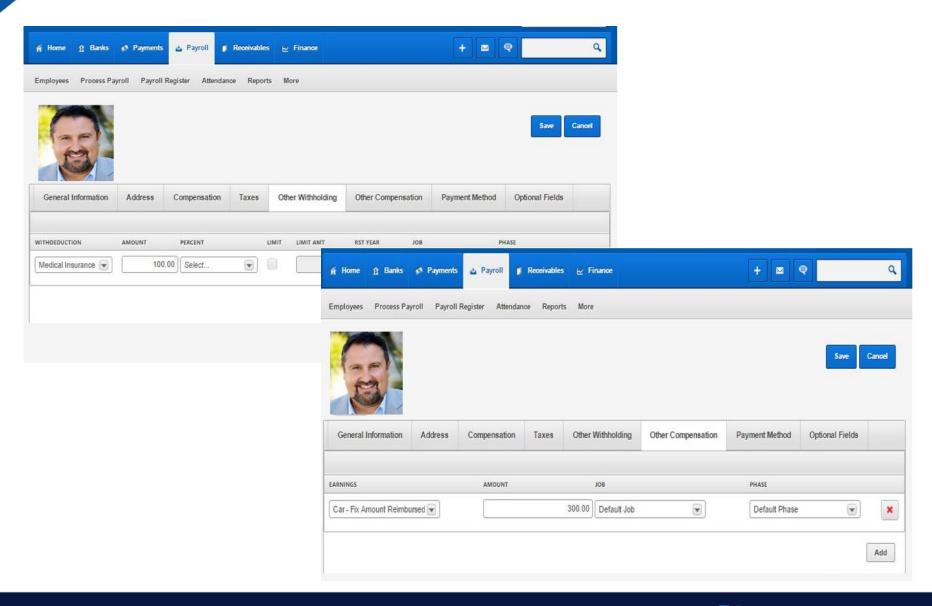


EMPLOYEE PROFILE - Witholdings



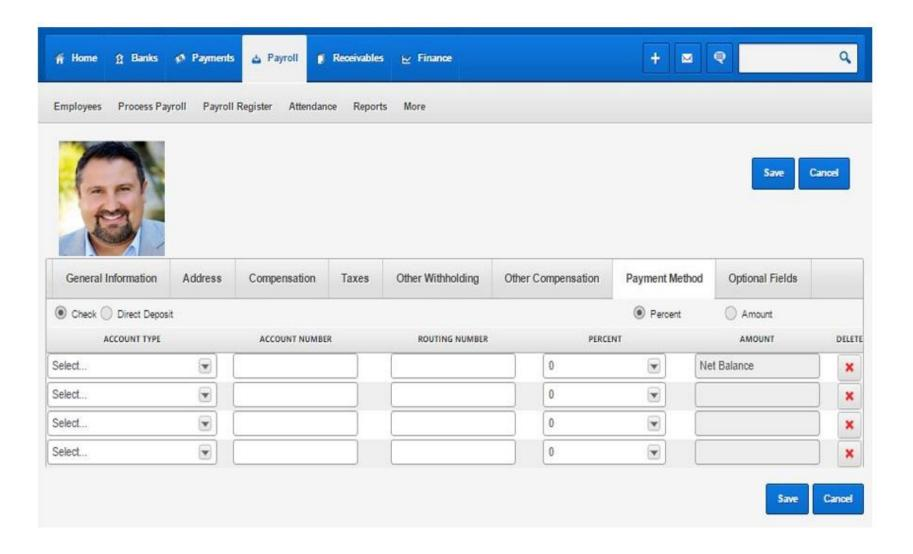


EMPLOYEE PROFILE - Other



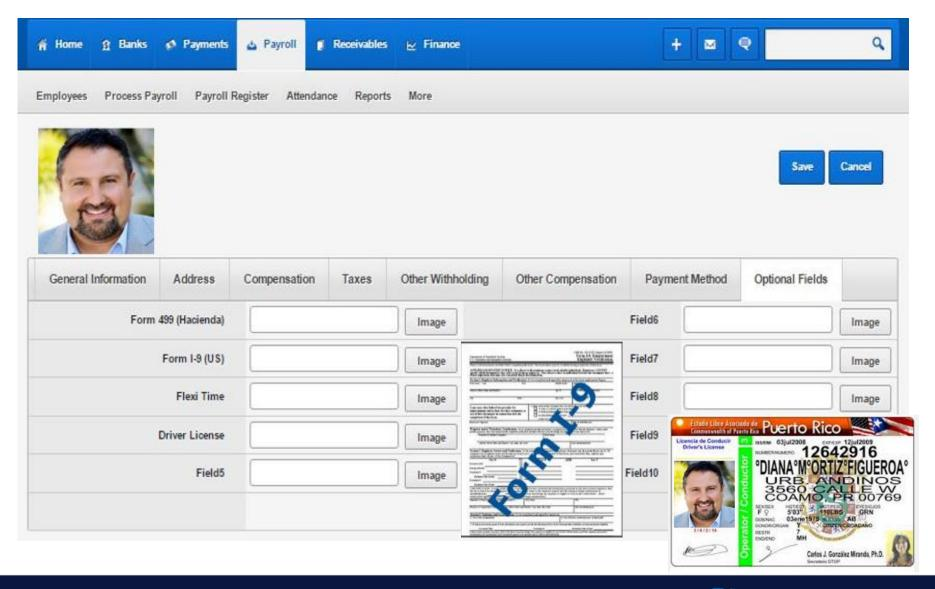


EMPLOYEE PROFILE - Direct Deposit



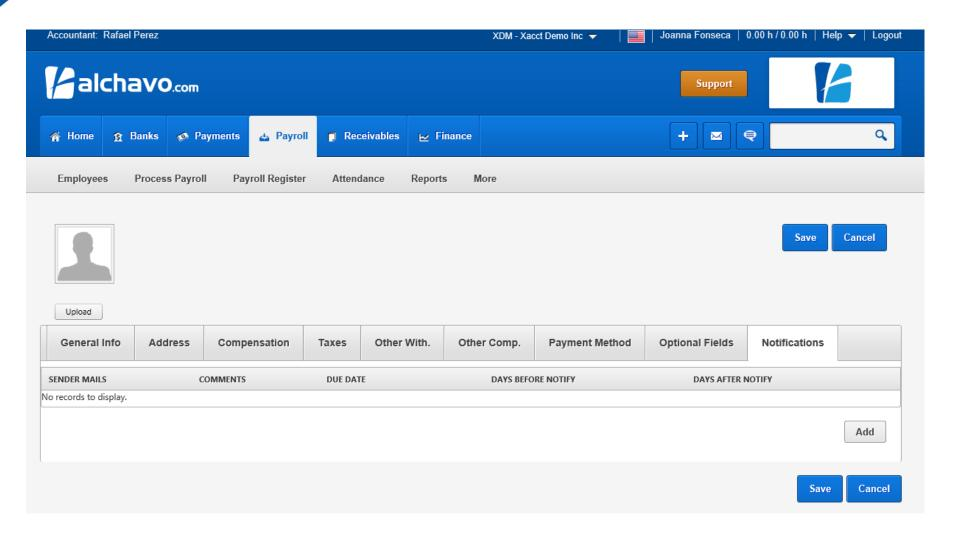


EMPLOYEE PROFILE - HR Documents



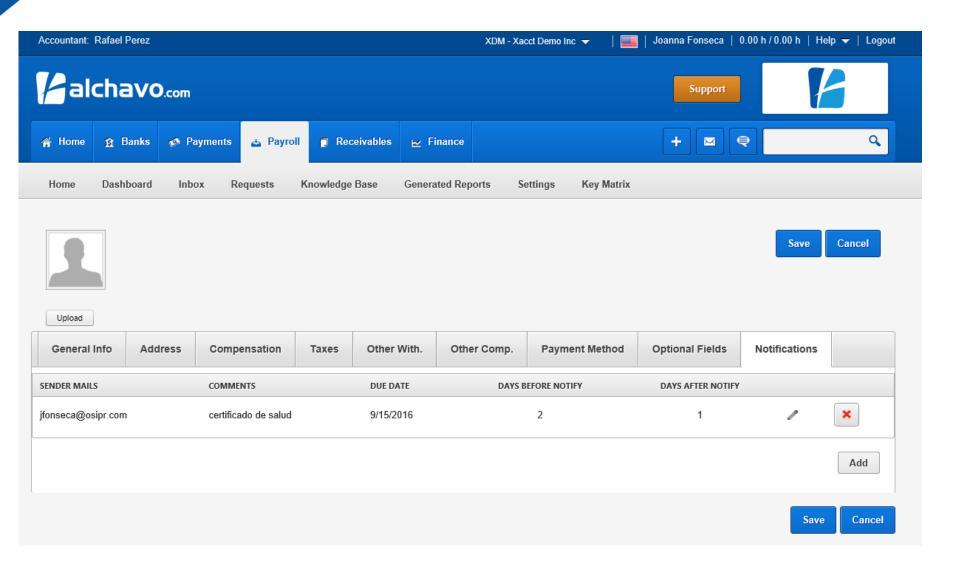


NOTIFICATIONS



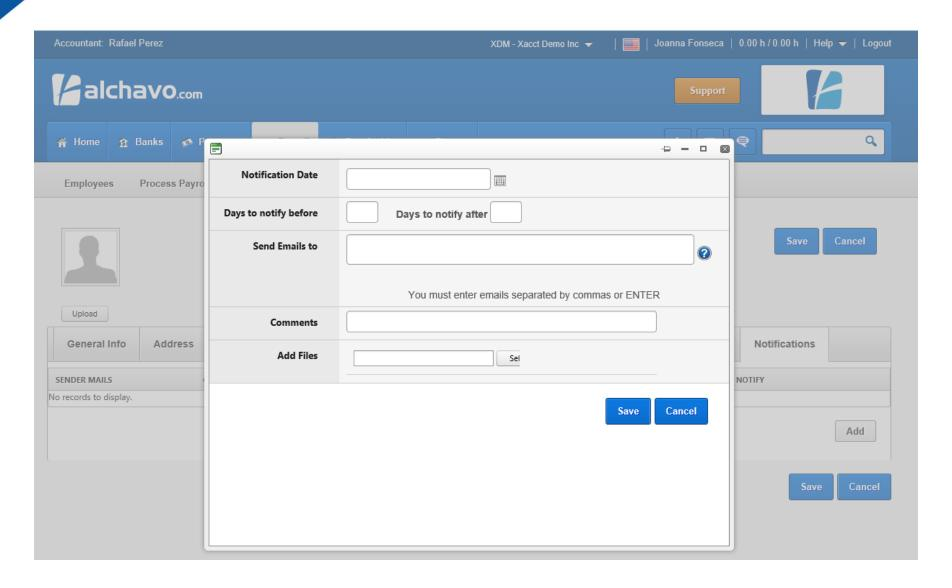


NOTIFICATIONS





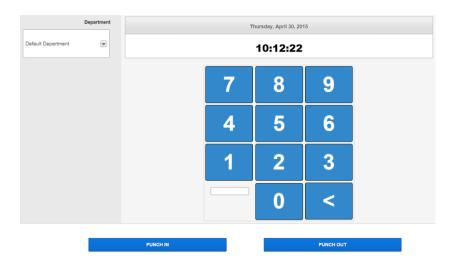
NOTIFICATIONS





ATTENDANCE ALTERNATIVES

Virtual

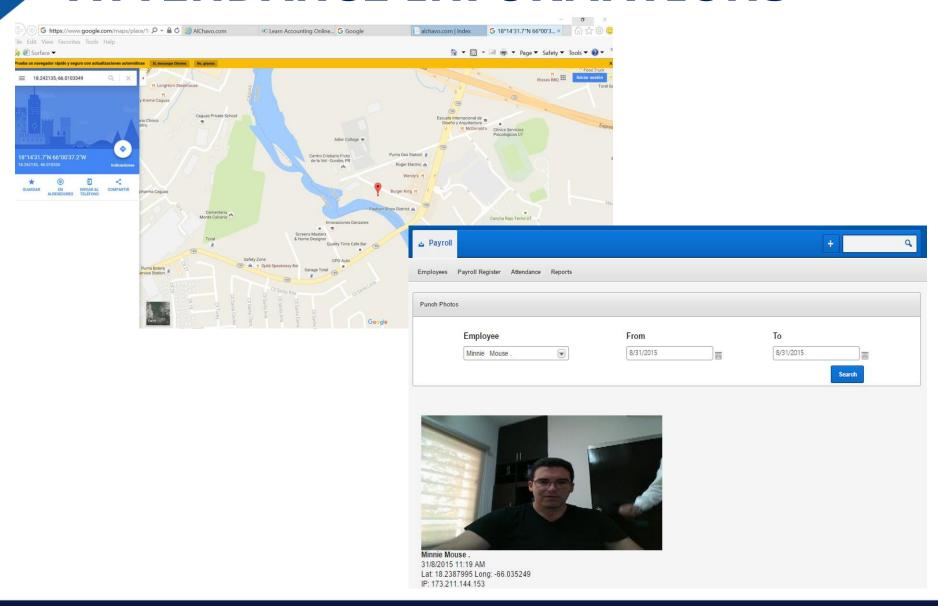


Punch Clock



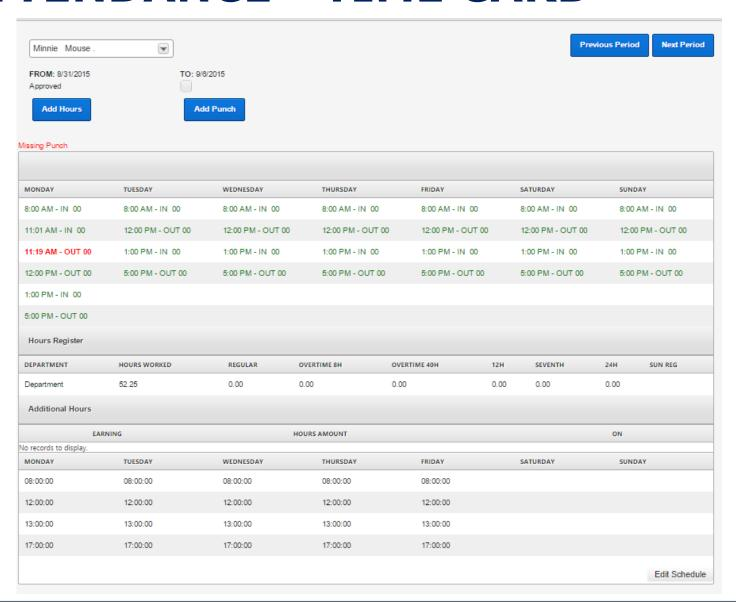


ATTENDANCE INFORMATIONS



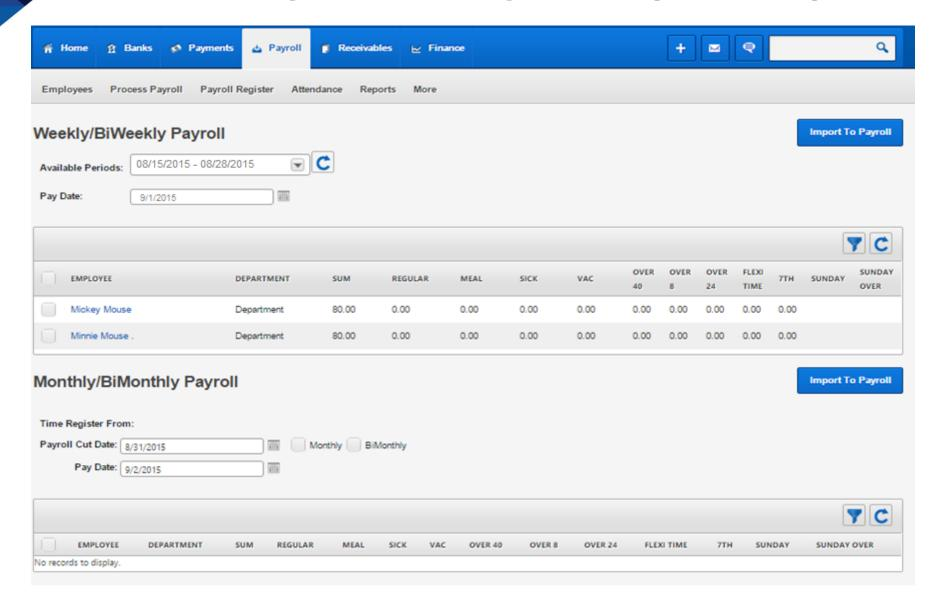


ATTENDANCE - TIME CARD



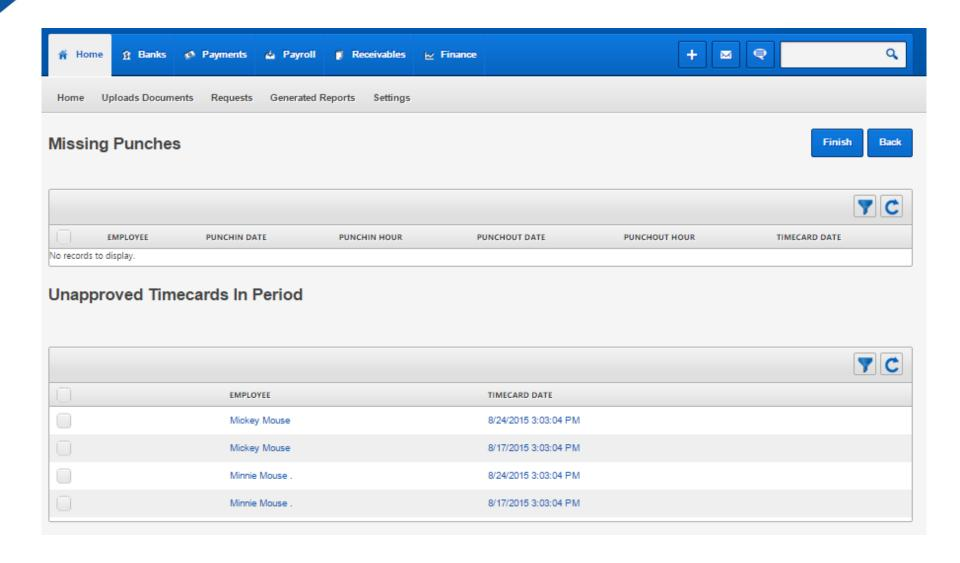


ATTENDANCE – TRANSFER TO PAYROLL



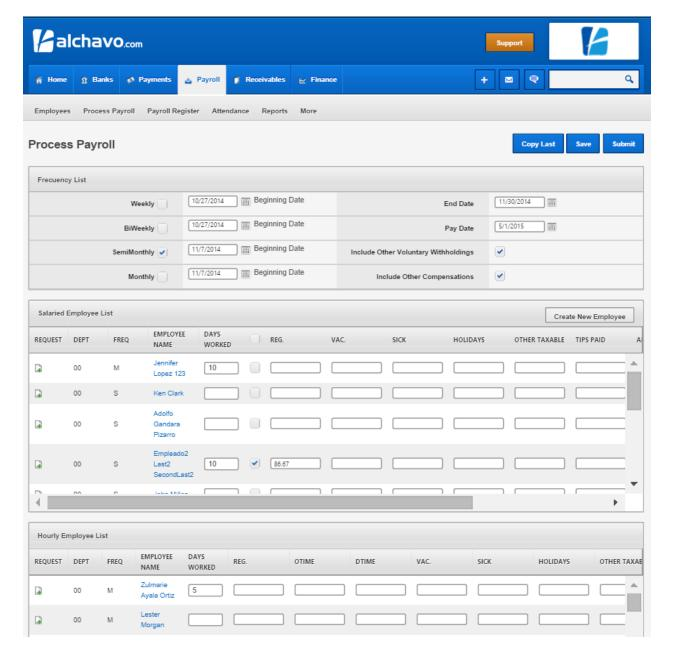


ATTENDANCE - ADMINISTRATION





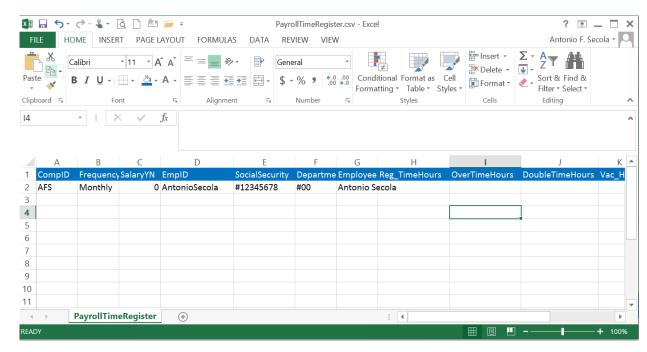
ENTER HOURS





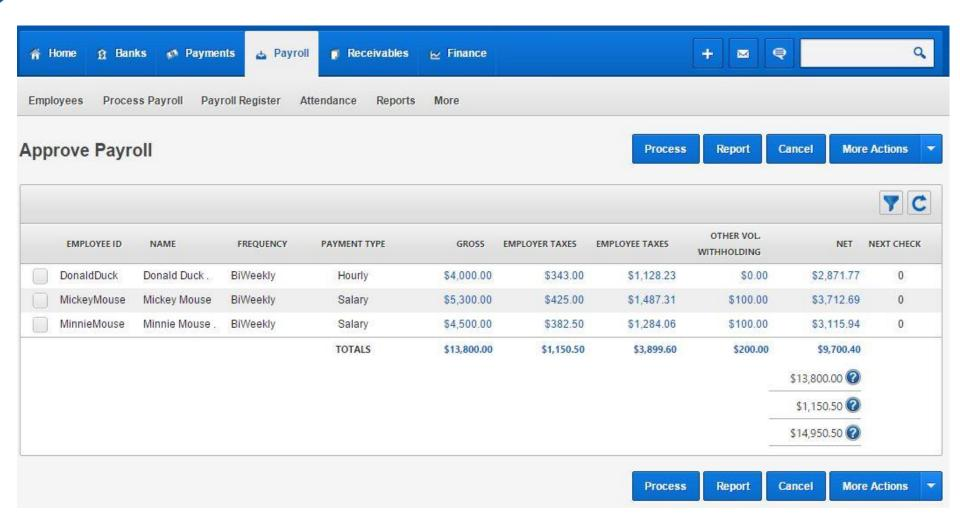
IMPORT HOURS

Employees	Process Payroll Payroll Re	gister Reports More		
Import Pa	ayroll			Process Cancel
Frequency L	_ist			
	Monthly	Beginning Date	End Date	III
			Pay Date	III
			Incl. Other Vol Withholdings	
			Include Other Compensations	
Add Payroll	File			
	Select File		Browse	



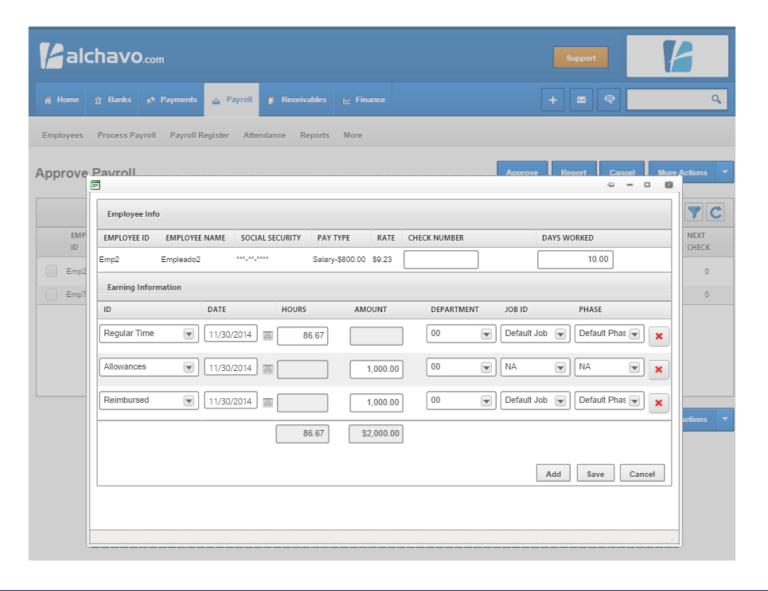


APPROVE PAYROLL





REVIEW/EDIT PAYROLL





EMPLOYEE PAYROLL REPORT

Xacct Demo Inc
Edit Register
Pay Check Date 5/1/2015
For Pay Period Ending 11/30/2014

			<u> </u>	or ray re	TOU LITUIT	ig 11/30/2		
Employee Sal	lary Infor	mation						
Emp Id Name								
Emp2			E	impleado2 Las	t2 SecondLas	t2	BPPR	
Earnings						Employer Tax	x Information	
Earning Id	Dep Id	Job Id	Phase Id	Hours Sal	/ Wages	Tax Id	Tax Desc	Amount
Allowances	00	NA	NA		\$1,000.00	CHFEmplyr	Chauffer Insurance - Employeer	\$0.65
Regular Time	00	JobId0	PhaseId0	86.67	\$800.00	DIE	Disability - Employer	\$5.40
Reimbursed	00	JobId0	PhaseId0		\$1,000.00	FED-FUT	Federal Unemployment - Employer	\$10.80
						FED-MED	Medicare - Employer	\$26.10
						FED-OASDI	OASDI - Employer	\$111.60
						FSE	FSE - Employer	\$15.30
						SUT	State Unmeployment - Employer	\$79.20
Gross Earning	gs					Employee Ta	x Information	
Gross					\$2,800.00	Withhold	Withhold Desc	Amount
Pre Payments	s					CHFEmplye	Chauffer Insurance - Employee	\$1.09
Net					\$2,587.56	DIE	Disability - Employee	\$5.40
Check No.					0	FED-MED	Medicare - Employee	\$26.10
Check Amour	nt:				\$2,587.56	FED-OASDI	OASDI - Employee	\$111.60
Direct Deposi	it Amount	:			\$0.00	SWH	State Tax Withholding - Employee	\$68.25
						Employee Ot	her Voluntary Withholding	
							old Other Withhold Desc	Amount

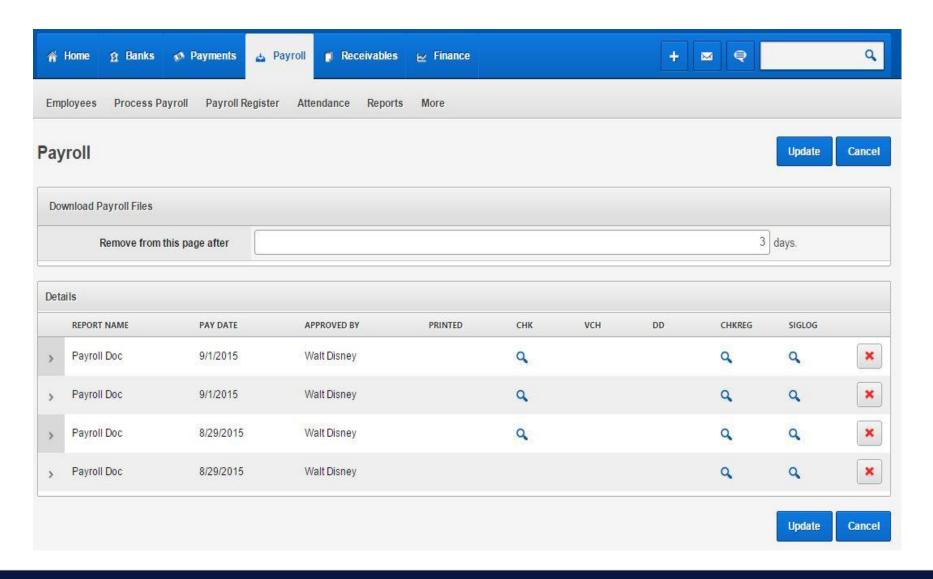


EMPLOYER PAYROLL REPORT

Withhold Id	Withhold Description	Withhold Amount
CHFEmplyr	Chauffer Insurance - Employeer	\$0.65
DIE	Disability - Employer	\$7.34
FED-FUT	Federal Unemployment - Employer	\$14.69
FED-MED	Medicare - Employer	\$35.50
FED-OASDI	OASDI - Employer	\$151.78
FSE	FSE - Employer	\$56.12
SUT	State Unmeployment - Employer	\$107.71
Total:		\$373.79
Total Payroll Liabilities		44.77
Total Chauffers Insurance		\$1.74
Total Disability Insurance		\$14.68
Total Federal Unemployme	ent Insurance	\$14.69
Total Income Tax Withheld	d	\$77.15
Total Social Security		\$374.5
Total Unemployment Insu	ırance	\$107.7
Total to be Paid/Debite	ed	\$590.5
Gross Wages		\$3,448.0
Net Pay		\$3,175.1
Check Amount		\$3,175.1
BPPR		
Direct Deposit Amount	t	\$0.0
Manual Check		\$0.0



PAYROLL - DOWNLOAD PAY DOCUMENTS







8/31/2015

8:49 PM

Employee ID

MickeyMouse

MinnieMouse

DonaldDuck

Employee Name

Mickey Mouse

Minnie Mouse

Donald Duck .

3 Checks For Department 00

WALT DISNEY WORLD

Social Security Dept Check Number Check Date

5013

00 5012

****1111

Paycheck Received Report For Pay Check Date 9/1/2015

9/1/2015

9/1/2015

9/1/2015

DOWNLOAD-Payroll PDF Checks

WALT DISNET WORLD

Bank Account:	DDINCIDAL	Check Date:	0/1/2016

Emp ID/DeptA	Employee Na	me	SSN	Period Begin	Period End 8/28/2015	Check No. 5011
DonaldDuck / 00	Donald Duck .	- 3		8/15/2015		
Earnings Hrs/Uni	Curr Amt YTD		Earnings	Hrs/Units	Curr Amt	YTD
Regular Time 80	94,000.00	\$12,000.00				

WALT DISNET WORLD

Page 1

Deductions	Curr Amt	YTD	Deductions	Curr Amt	YTD
Medicare	\$58.00	\$174.00	500000000000000000000000000000000000000		
CASDI	\$248.00	\$744.00		1	
Disability	\$3.00	\$27.00		1 1	
State Tax Withholding	\$819.23	\$2,457.69		1 1	
	1			1 1	

Pay Rate	Curr Earn	Curr Ded	Net Pay	YTD Earn	YTD Deduc	YTD Net Pay
\$50.00	\$4,000.00	\$1,128.23	\$2,871.77	\$12,000.00	\$3,402.69	\$8,597.31

WALT DISNET WORLD PO Box 1343

PO Box 1343 PO Box 1343 GURABO, PR 00778-0778 BANCO POPULAR

NO. 5011

101-201 215

DATE CHECK AMOUNT 9/1/2015 \$2,871.77

TWO THOUSAND EIGHT HUNDRED SEVENTY-ONE AND 77/100 DOLLARS

PAY TO Donald Duck .
THE Donald Duck House
ORDER Magic Kingdom, PR 00000-0000

WART DESMEY

"005011"

1:021502011:

9999999999



DOWNLOAD – Payroll PDF Vouchers

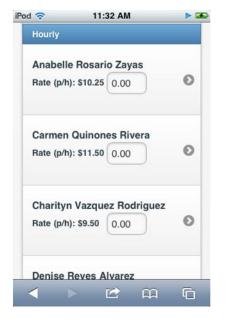
				Bank Ad	count: BPP	к	Check	Date:	3/13/2015		
Emp ID/D	optA	Employ	ee Name		SSN		Period Begin Peri			ı cı	heck No.
.opezJose / 50		Jose Lopez					2/22/2015		3/7/2015		V-140
Earnings Holidays	Hrs/Units	Curr Amt		YTD	Earnin	gs	Hrs/Units		Curr Amt	_	YTD
Regular Time	80.00										
Deductions		Curr Amt	YT	D	Dec	luctions		Cur	r Amt	١	πъ
DASDI Disability State Tex Withholdin	9										
Pay Rate Outsourcing So PO BOX 1343 SURABO, PR 00778			Ded	Net	Pay		Earn EPOSIT VO		D Deduc	NO. V-16	Net Pay 60 0-000
PAYTO Jo THE DROER OF	se Lopez	D	OLLARS	•			DATE 3/13/2015	5	CHEC	K AMOUN	ព
						_	No	n N	Vego	tiab	le_



PAYROLL MOBILE



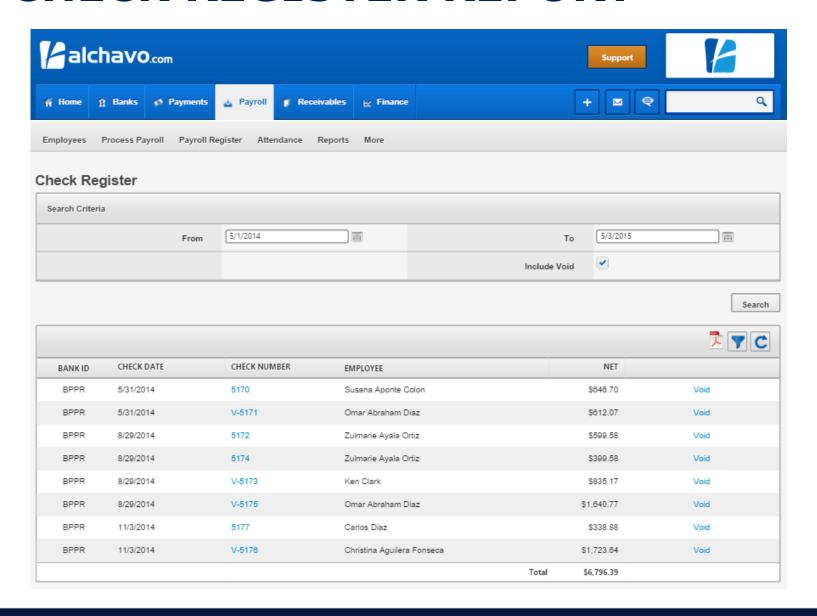






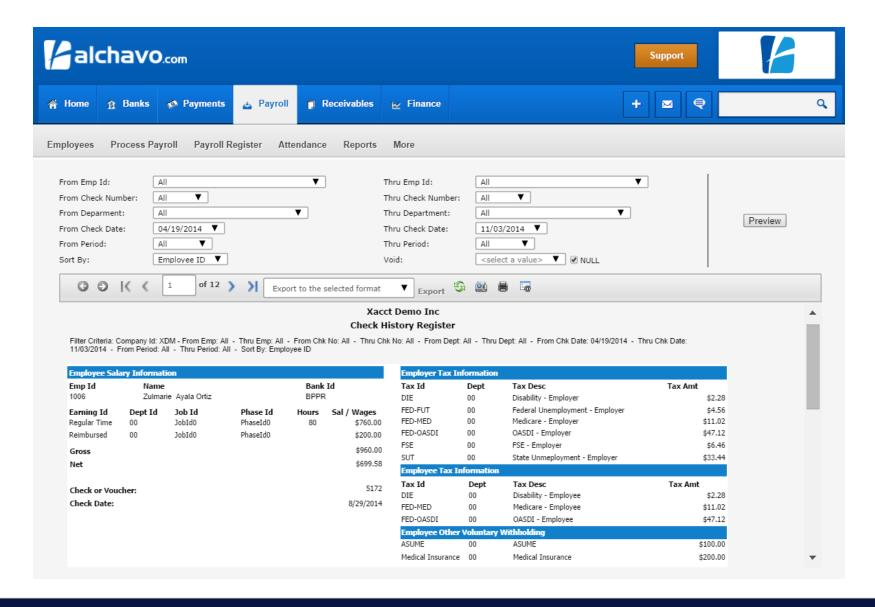


CHECK REGISTER REPORT



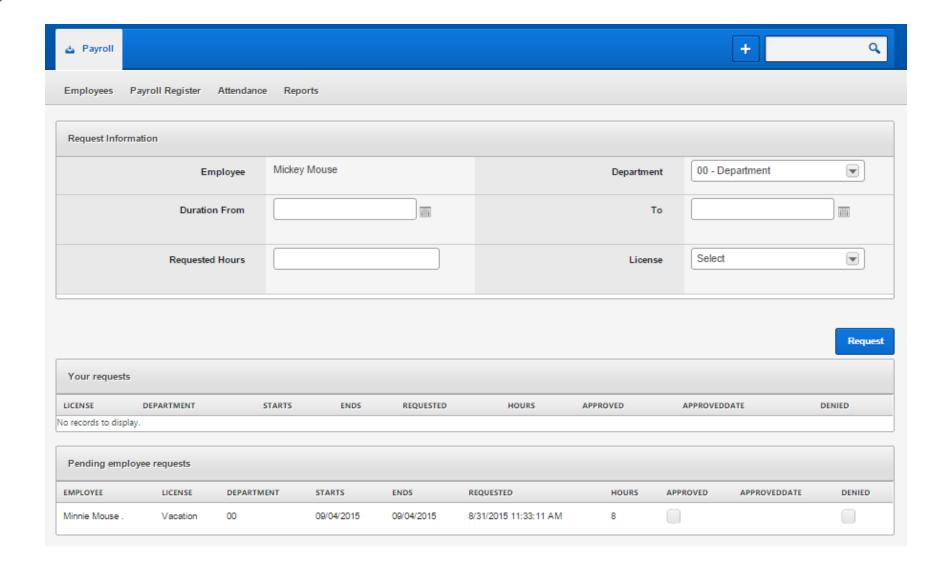


CHECK HISTORY REGISTER REPORT



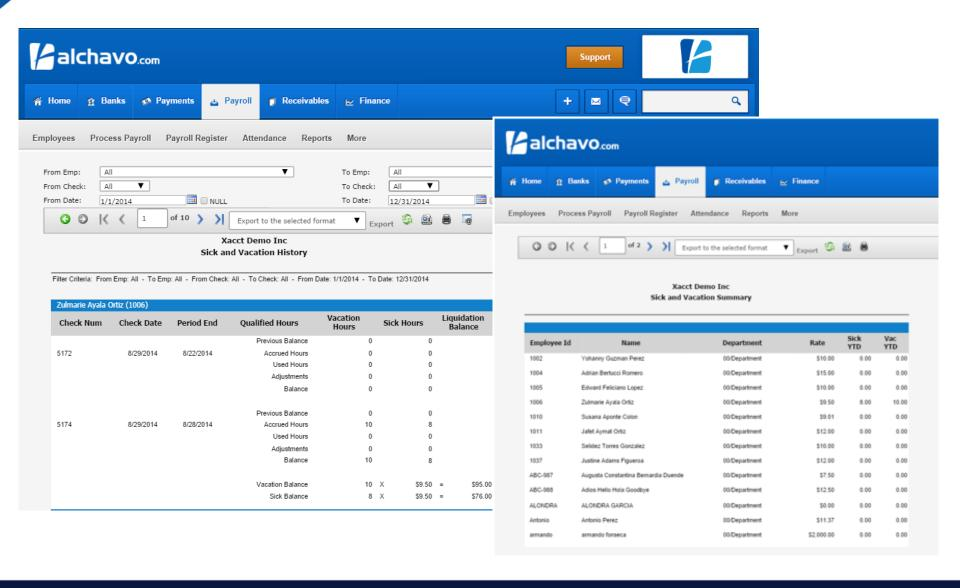


ATTENDANCE – LICENSE REQUEST





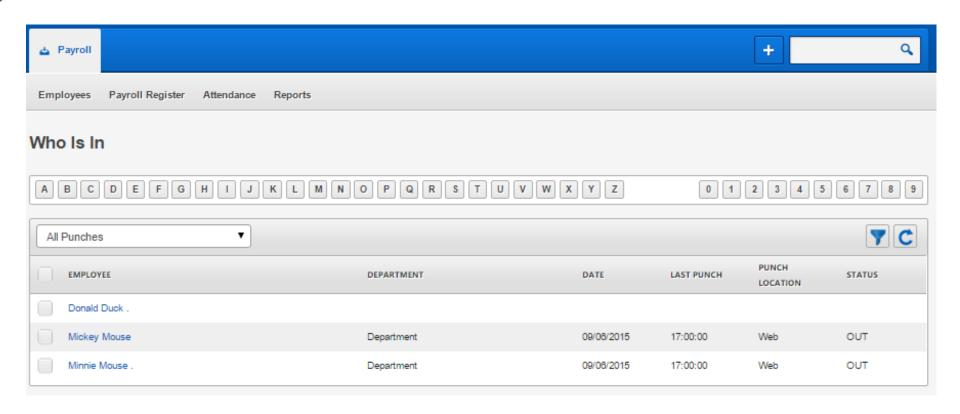
SICK AND VACATION REPORT





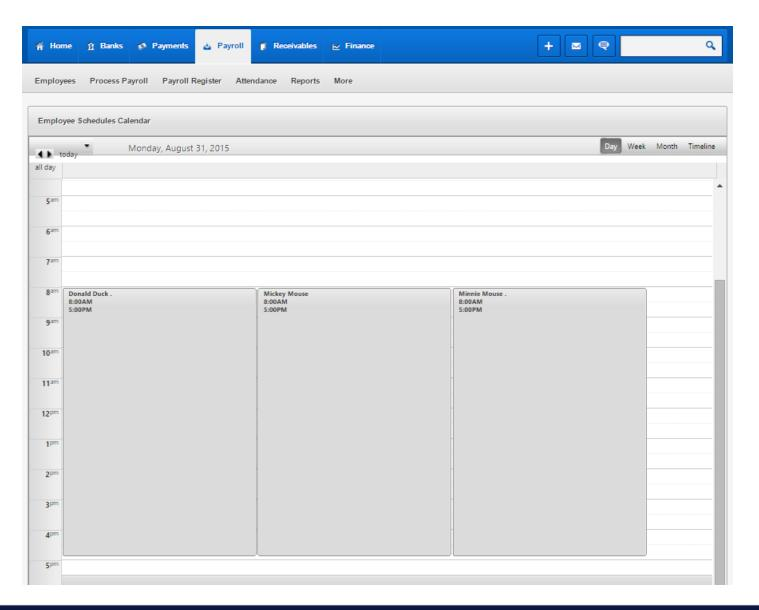
.

ATTENDANCE - WHO IS IN?





ATTENDANCE - SCHEDULLING





PAYROLL

SERVICE

We compute all wages, withholdings and deductions for all employees, both salaried and hourly, for each payroll processed.

Process payment to employees: Checks or direct deposit We perform deposits and reports to regulatory agencies and government

BENEFITS

- Payroll integrated with and accounting modules bank
- In compliance with government agencies 100% guaranteed
- Employer and employee have access 24-7 to pay stubs and human resources information
- Saving time, penalties and costs related to payroll





Thank You!

